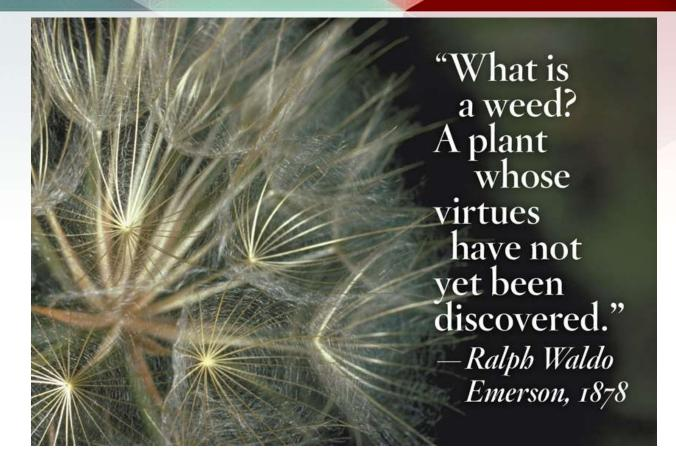
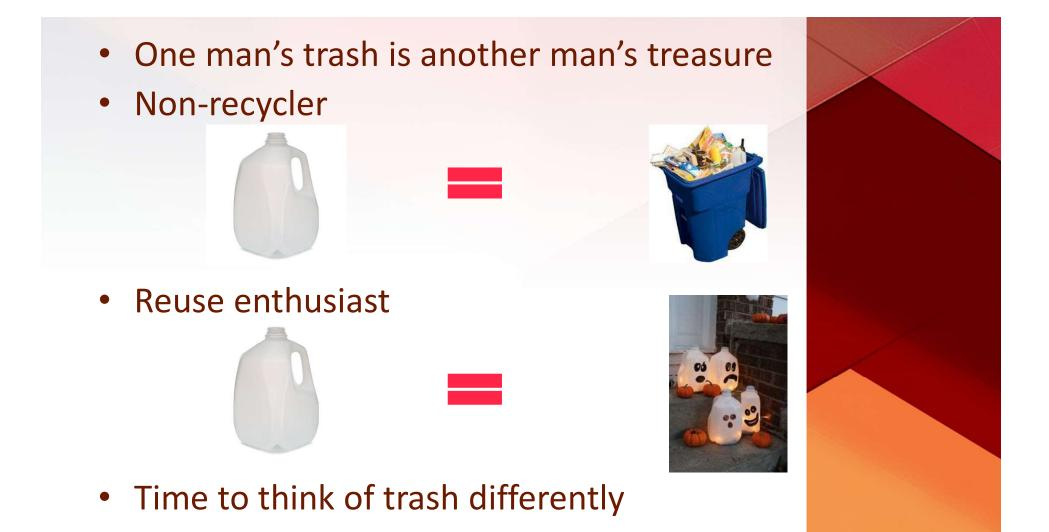


## From Trash to Treasure

Presented by Page Hingst, Santee Sioux Nation Tracy Horst, Choctaw Nation Tribal Lands and Environment Forum August 21, 2019

## Introduction







### The R's Expanded





### **Creating Treasure from Trash**

- Creative, resourceful and innovative
- Key question- "What can I make out of this?"
- Things to think about:



- Does an object's shape remind you of something? Turn it upside down-Does it look different?
- What if you covered it up with paper or cloth? Painted it?



- Can you put anything in it? On top, under, or through it?
- Can you hang it up or hang something from it?
- Does it come apart? Use separate parts?
- Jewelry? Clothing?

#### **Benefits**

















SOME THNG

#### Resources

- YouTube
- Pinterest
- Google- Repurposing ideas
- 4-H Saskatchewan, Canada-<u>http://www.gov.pe.ca/photos/original/4h\_trashtreas</u> <u>u.pdf</u>
- Dumpaday.com

"Recycle and someone else makes Money. Repurpose and you make Money" -Frank \$\$\$\$\$


## **Repurposing Projects**




Tin can Windsocks







## Plastic (Cont.)










## Cardboard










## Newspaper/Paper














## Furniture
















## Household items



















DIY Braided T-Shirt Bracelets



# Questions/Comments?

## Share Your Ideas!





www.craftatho